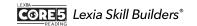
Circle the word that matches each picture. Then, trace the word you circled.




© 2020 Lexia Learning Systems LLC

X Use each circled word in a sentence.



$\label{lem:condition} \textbf{Circle the word that matches each picture. Then, trace the word you circled.}$

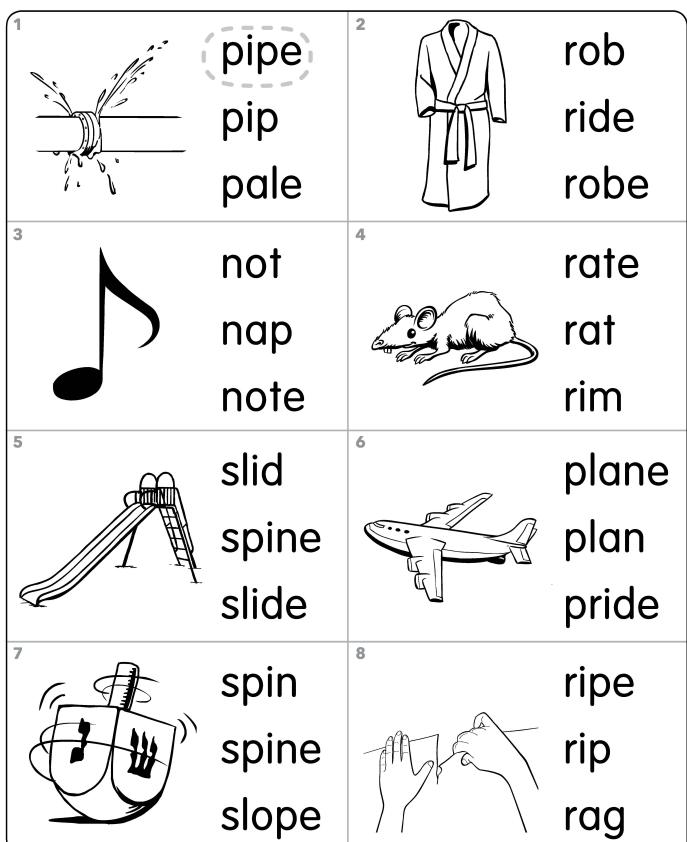


★ Use each circled word in a sentence.

Reproduction rights for Dubuque Cmty School District for use until June 30, 2020. Printed by Tammy Duehr.
This material is a component of Lexia Reading® www.lexialearning.com

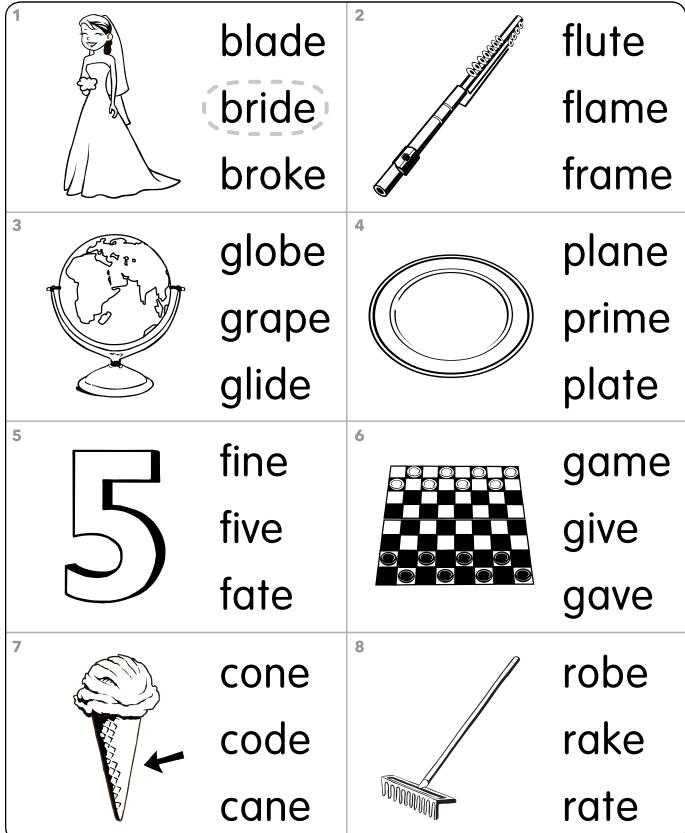
Core5 Level 7

Circle the word that matches each picture. Pay attention to the silent-e.



* Ask an adult to read each circled word to you and practice spelling them on a separate piece of paper.

Circle the word that matches each picture. Pay attention to the silent-e.



* Ask an adult to read each circled word to you and practice spelling them on a separate piece of paper.

production rights for Dubuque Cmty School District for use until June 30, 2020.

his material is a component of Lexia Reading® www.lexialearning.com

Read each word aloud. Then, write the words in the box with the same vowel sound.

fog line hole lip hike vote fig not twin shine frog stone

4

3

★ Think of another word for each vowel sound. Write the words in each box.

Read each word aloud. Then, write the words in the box with the same vowel sound.

plus brag drum glad grade cube flake mule flute grab crust plate

ă	ā
flag	shake

ŭ	4
plug	_
	_

u
 cute

★ Think of another word for each vowel sound. Write the words in each box.

Lexia Skill Builders®