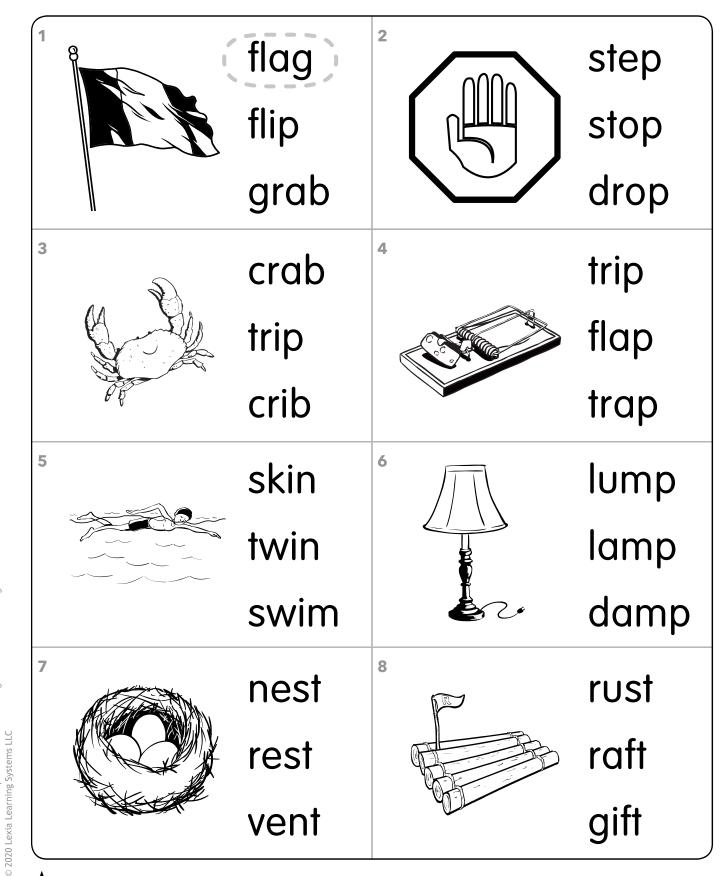
eproduction rights for Dubuque Cmty School District for use until June 30, 2020.

This material is a component of Lexia Reading® www.lexialearning.com

Printed by Tammy Duehr.

Core5 Level 7

Circle the word that matches each picture.





1

eproduction rights for Dubuque Cmty School District for use until June 30, 2020. is a component of Lexia Reading® www.lexialearning.com

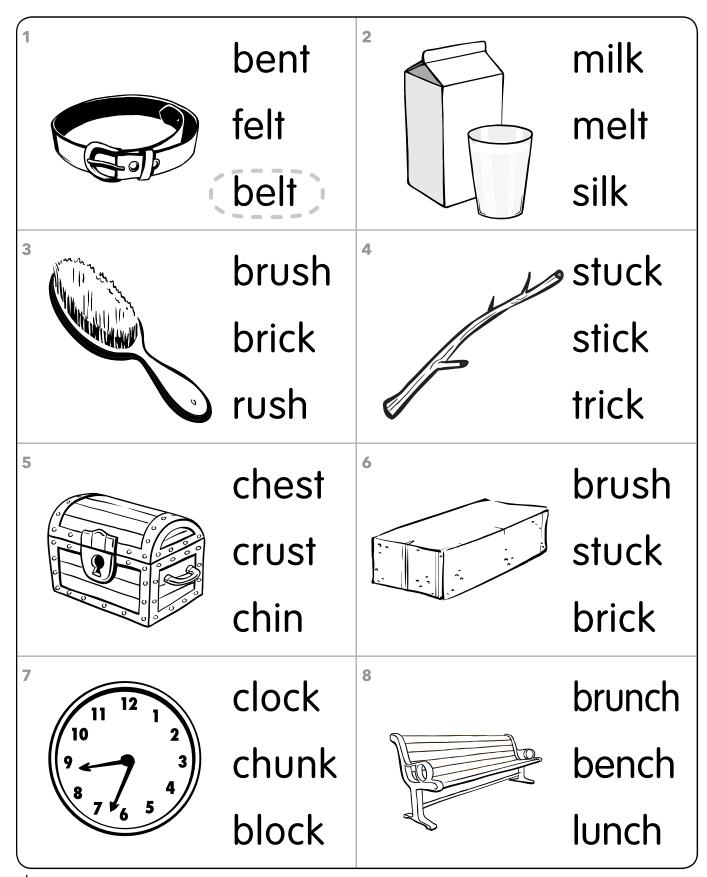
Learning Systems LLC

rinted by Tammy Duehr.

his material © 2020 Lexia

Core5 Level 7

Circle the word that matches each picture.




🖈 Read the words you circled to a partner. Then, use each one in a sentence.

Phonics Picture-Word Match 2

crab	chick	hand	clock
tent	frog	drum	stem

Read each word. Then, cut out each picture and glue it into the box with the matching word.


 \star Trace each word with your finger.



Core5 Level 7 Reproduction rights for Dubuque Cmty School District for use until June 30, 2020. Printed by Tammy Duehr. This material is a component of Lexia Reading® www.lexialearning.com © 2020 Lexia Learning Systems LLC

Name:

Phonics Picture-Word Match 2



Ask an adult to read the words you circled and practice writing them on a separate piece of paper.

Circle the word that matches each picture. Then, trace the word you circled.

Core5 Level 7 Reproduction rights for Dubuque Cmty School District for use until June 30, 2020. Printed by Tammy Duehr.

This material is a component of Lexia Reading® www.lexialearning.com

© 2020 Lexia Learning Systems LLC

4

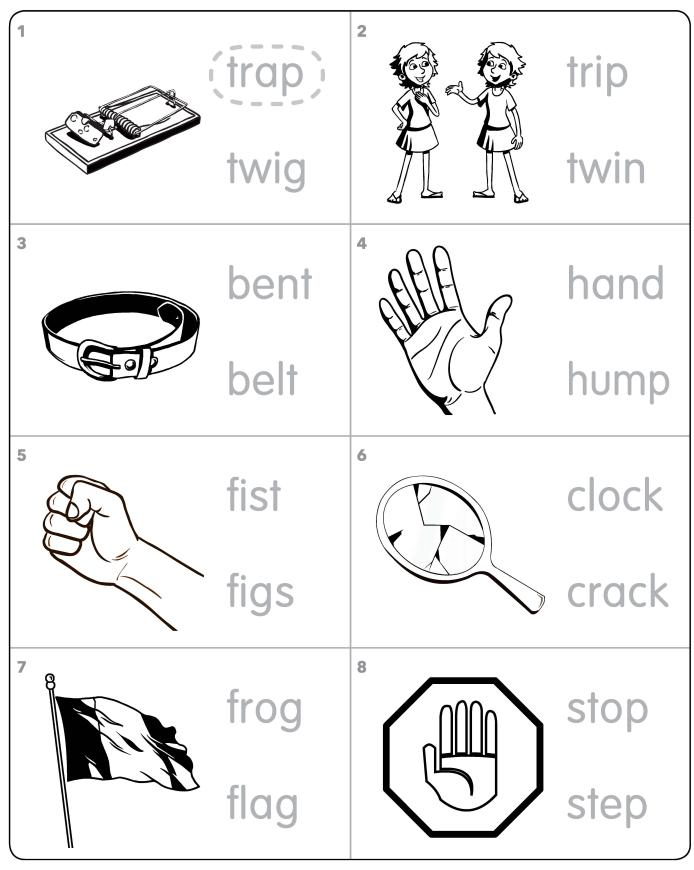
Name:

Reproduction rights for Dubuque Cmty School District for use until June 30, 2020. Printed by Tammy Duehr. This material is a component of Lexia Reading® www.lexialearning.com

Core5 Level 7

© 2020 Lexia Learning Systems LLC

Phonics Picture-Word Match 2



Circle the word that matches each picture. Then, trace the word you circled.

 \star Ask an adult to read the words you circled and practice writing them on a separate piece of paper.

5